2016 Annual Assessments & Collections Report - Optional Work Sheet

Reporting Period: Oct. 1, 2015 - Sept. 30, 2016

| Payment of Court-Related Fines or other Monetary Penalties, Fees, Charges, and Costs Pursuant to ss. 28.2457 and 28.246, Florida Statutes | | | | | | |
|--|--|--|-----------------------------------|--|--|--|
| | Please provide the following information: | | | | | |
| Today's Date: | 11/30/2016 | County: | HILLSBOROUGH | | | |
| | | Circuit No.: | 13 | | | |
| Contact: | ANGELA GARY | CCOC Peer Group: | 6 | | | |
| Contact Email: | GARY@HILLSCLERK.COM | Phone: | (813) 276-2029 | | | |
| Identify you | r Vendor Case Maintenance System used: | ODYSSEY | | | | |
| Identify | your Vendor Financial System used: | ORACLE / ODYSSEY | | | | |
| | Data Required = Enter data in this field, enter ''0'' if you have no data to report | Auto Calculation = Calculates utilizing previously entered data | Black Out = Not Applicable | | | |
| <u>Key:</u> | Field Edit Messages: Pr | ovide data input information and definit | tions from Guidelines | | | |
| | IMPORTANT: If you have no dat | a to report, in a required green data fiel | d, enter "0", do not leave blank. | | | |

| Today's Date: | 11/30/2016 | County: | HILLSBOROUGH |
|---------------|-------------|------------------|--------------|
| | | Circuit No.: | 13 |
| Contact: | ANGELA GARY | CCOC Peer Group: | 6 |

CIRCUIT CRIMINAL (Felony)

Fines, Court Costs and Other Monetary Penalties - Mandatory and Discretionary Amounts

| Line | | Mandatory | Discretionary |
|------|--|------------------|----------------------|
| | Amount to be Assessed (Mandatory | | |
| 1 | Minimum by Statute/Ordinance) | \$ 24,552,368.47 | |
| 2 | Amount Under-Assessed | \$ 682,921.35 | |
| 2a | Percentage of Under Assessments | | |
| 24 | compared to Amount to be Assessed | 2.78% | |
| 3 | Amount Actually Assessed | \$ 23,868,753.12 | \$ 31,975.00 |
| 4 | Community Service | \$ 215,316.12 | \$ 115.00 |
| 5 | Satisfied by Time Served | \$ - | \$ - |
| | Reduced, Suspended, Waived as authorized | | |
| | by statute or by Administrative or local | | |
| 6 | order | \$ 104,983.30 | \$ 50.00 |
| 7 | Total Collectible Amount | \$ 23,548,453.70 | \$ 31,810.00 |
| 8 | Reduced to Judgment/Lien | \$ 15,332,105.14 | \$ 2,687.19 |

Mandatory

23,580,263.70

2,848,867.30

2,255,277.57

8.53%

\$

\$

\$

Fees, Service Charges and Costs - All Assessments are Mandatory

| | Amount to be Assessed (Mandatory | |
|-----|--|--------------------|
| 9 | Minimum by Statute/Ordinance) | \$ 2,865,723.82 |
| 10 | Amount Under-Assessed | \$ 438.75 |
| 10. | Percentage of Under Assessments | |
| 10a | compared to Amount to be Assessed | 0.02% |
| 11 | Amount Actually Assessed | \$ 2,865,284.01 |
| 12 | Community Service | |
| 13 | Satisfied by Time Served | |
| | Reduced, Suspended, Waived as authorized | |
| | by statute or by Administrative or local | |
| 14 | order | \$ 16,416.71 |
| 15 | Total Collectible Amount | \$ 2,848,867.30 |
| 16 | Reduced to Judgment/Lien | |

Collection Rate

(Combines All Fines, Court Costs, Monetary Penalties AND Fees, Services Charges, Costs for Circuit Criminal)

- 17 Fines: Total Collectible Amt. (Includes Judgment/Lien)
- 18 Fees: Total Collectible Amount
- 19 Total Collections
- 20 Collection Rate

Circuit Criminal Statistics

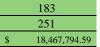
- 21 Number of Drug Trafficking Cases Adjudicated
- 22 Number of Drug Trafficking Counts Adjudicated
- 23 Total amount actually assessed for Drug Trafficking Convictions

Risk Factors Affecting Collections: Assessments with Minimal Collection Expectations*

| | Type of Risk Factor for Collections | - | Amount | Percentage of Total Assessments |
|--------|-------------------------------------|----|---------------|---------------------------------|
| 24/24a | Incarcerated | \$ | 12,714,758.23 | <u>47.50%</u> |
| 25/25a | Indigent | \$ | 426,214.55 | <u>1.59%</u> |
| 26/26a | Judgment/Lien | \$ | 11,245,494.32 | 42.01% |
| 27/27a | Total Risk Factor Impacts | \$ | 24,386,467.10 | <u>91.11%</u> |

*Note: Combines all Mandatory and Discretionary Fines, Court Costs, Monetary Penalties AND Fees, Service Charges and Costs.

| Discretionary | | |
|----------------------|--|--|
| | | |
| | | |
| | | |
| | | |
| | | |
| | | |
| | | |
| | | |
| | | |
| | | |



| Today's Date: | 11/30/2016 | County: | HILLSBOROUGH |
|---------------|-------------|------------------|--------------|
| | | Circuit No.: | 13 |
| Contact: | ANGELA GARY | CCOC Peer Group: | 6 |

COUNTY CRIMINAL (Includes Criminal Traffic, Misdemeanors, and Non-Criminal Infractions and Ordinance Violations)

Fines, Court Costs and Other Monetary Penalties - Mandatory and Discretionary Amounts

| Line | · · · | <u>Mandatory</u> | Discretionary |
|------|--|------------------|----------------------|
| | Amount to be Assessed (Mandatory | | |
| 1 | Minimum by Statute/Ordinance) | \$ 11,713,170.18 | |
| 2 | Amount Under-Assessed | \$ 21,372.24 | |
| 20 | Percentage of Under Assessments | | |
| 2a | compared to Amount to be Assessed | 0.18% | |
| 3 | Amount Actually Assessed | \$ 11,688,183.44 | \$ 119,189.15 |
| 4 | Community Service | \$ 287,092.42 | \$ - |
| 5 | Satisfied by Time Served | \$ - | \$ - |
| | Reduced, Suspended, Waived as authorized | | |
| | by statute or by Administrative or local | | |
| 6 | order | \$ 8,403.69 | \$ - |
| 7 | Total Collectible Amount | \$ 11,392,687.33 | \$ 119,189.15 |
| 8 | Reduced to Judgment/Lien | \$ 14,951.30 | \$ - |

Mandatory

11,511,876.48

2,745,748.20

9,188,338.06

64.45%

\$

\$

Fees, Service Charges and Costs - All Assessments are Mandatory

| | Amount to be Assessed (Mandatory | |
|-----|--|--------------------|
| 9 | Minimum by Statute/Ordinance) | \$ 2,889,766.12 |
| 10 | Amount Under-Assessed | \$ 26,447.07 |
| 10a | Percentage of Under Assessments | |
| 10a | compared to Amount to be Assessed | 0.92% |
| 11 | Amount Actually Assessed | \$ 2,857,370.41 |
| 12 | Community Service | |
| 13 | Satisfied by Time Served | |
| | Reduced, Suspended, Waived as authorized | |
| | by statute or by Administrative or local | |
| 14 | order | \$ 111,622.21 |
| 15 | Total Collectible Amount | \$ 2,745,748.20 |
| 16 | Reduced to Judgment/Lien | |
| | | |
| | | |

Collection Rate

(Combines All Fines, Court Costs, Monetary Penalties AND Fees, Services Charges, Costs for County Criminal)

- 17 Fines: Total Collectible Amt. (Includes Judgment/Lien)
- 18 Fees: Total Collectible Amount
- 19 Total Collections
- 20 Collection Rate
- 21-23 N/A

| | Type of Risk Factor for Collections | Amount | Percentage of Total Assessments |
|--------|-------------------------------------|------------------|---------------------------------|
| 24/24a | Incarcerated | \$ 144,097.65 | 0.98% |
| 25/25a | Indigent | \$ 34,520.46 | 0.24% |
| 26/26a | Judgment/Lien | \$ 19,977.75 | 0.14% |
| 27/27a | Total Risk Factor Impacts | \$ 198,595.86 | <u>1.35%</u> |
| | | | ~ |

*Note: Combines all Mandatory and Discretionary Fines, Court Costs, Monetary Penalties AND Fees, Service Charges and Costs.

2016 OPTIONAL WORK SHEET - SEE THE A C REPORT BEST PRACTICE ON HOW TO USE THE ACRS TO REPORT YOUR ANNUAL A C REPORT DATA



| Today's Date: | 11/30/2016 | County: | HILLSBOROUGH |
|---------------|-------------|------------------|--------------|
| | | Circuit No.: | 13 |
| Contact: | ANGELA GARY | CCOC Peer Group: | 6 |
| | | | |

CIRCUIT JUVENILE (Includes Delinquency & Dependency)

Fines, Court Costs and Other Monetary Penalties - Mandatory and Discretionary Amounts

| Line | | Ma | ndatory | Discretionary |
|------|--|----|------------|----------------------|
| | Amount to be Assessed (Mandatory | | | |
| 1 | Minimum by Statute/Ordinance) | \$ | 202,555.00 | |
| 2 | Amount Under-Assessed | \$ | - | |
| 2a | Percentage of Under Assessments | | | |
| 24 | compared to Amount to be Assessed | | 0.00% | |
| 3 | Amount Actually Assessed | \$ | 203,612.50 | \$ - |
| 4 | Community Service | | | |
| 5 | Satisfied by Time Served | | | |
| | Reduced, Suspended, Waived as authorized | | | |
| | by statute or by Administrative or local | | | |
| 6 | order | \$ | 99.00 | \$ - |

Fees, Service Charges and Costs - All Assessments are Mandatory

| | | <u>N</u> | landatory |
|-----|-----------------------------------|----------|------------|
| | Amount to be Assessed (Mandatory | | |
| 9 | Minimum by Statute/Ordinance) | \$ | 291,039.20 |
| 10 | Amount Under-Assessed | \$ | - |
| 10a | Percentage of Under Assessments | | |
| 10a | compared to Amount to be Assessed | | 0.00% |

compared to Amount to be Assessed

Total Collectible Amount

Reduced to Judgment/Lien

- 11 Amount Actually Assessed
- 12 Community Service
- 13 Satisfied by Time Served Reduced, Suspended, Waived as authorized by statute or by Administrative or local order 14
- 15 Total Collectible Amount
- 16 Reduced to Judgment/Lien

Collection Rate

Risk

7

8

(Combines All Fines, Court Costs, Monetary Penalties AND Fees, Services Charges, Costs for Circuit Juvenile)

- 17 Fines: Total Collectible Amt. (Includes Judgment/Lien)
- 18 Fees: Total Collectible Amount
- 19 **Total Collections**
- 20 Collection Rate
- 21-23 N/A


| Factors Affecting Collections | Accossments with Minimal | Collection Expectations* |
|--------------------------------|--------------------------|--------------------------------------|
| Factors Affecting Collections: | Assessments with Minimal | Conection Expectations ^{**} |

| | Type of Risk Factor for Collections | 5 |
|--------|--|---|
| 24/24a | Incarcerated | |
| 25/25a | Indigent | |
| 26/26a | Judgment/Lien | |

27/27a **Total Risk Factor Impacts**

*Note: Combines all Mandatory and Discretionary Fines, Court Costs, Monetary Penalties AND Fees, Service Charges and Costs.

2016 OPTIONAL WORK SHEET - SEE THE A C REPORT BEST PRACTICE ON HOW TO USE THE ACRS TO REPORT YOUR ANNUAL A C REPORT DATA



| \$ 203,513.50 | |
|------------------|--|
| \$ 387,480.20 | |
| \$ 154,536.96 | |
| 26.15% | |
| | |
| | |

Amount

203,513.50

389,381.20

1,901.00

387,480.20

\$

\$

\$ \$

\$



| 0.00% |
|-------|
| 0.00% |
| 0.00% |
| 0.00% |
| |

| Today's Date: | 11/30/2016 | County: | HILLSBOROUGH |
|---------------|-------------|------------------|--------------|
| | | Circuit No.: | 13 |
| Contact: | ANGELA GARY | CCOC Peer Group: | 6 |

CIVIL TRAFFIC

Fines, Court Costs and Other Monetary Penalties - Mandatory and Discretionary Amounts

| Line | · · · · · · · · · · · · · · · · · · · | Mandatory | Discretionary |
|------|--|------------------|----------------------|
| | Amount to be Assessed (Mandatory | | |
| 1 | Minimum by Statute/Ordinance) | \$ 16,286,249.50 | |
| 2 | Amount Under-Assessed | \$ 1,287,340.41 | |
| 2a | Percentage of Under Assessments | | |
| 24 | compared to Amount to be Assessed | 7.90% | |
| 3 | Amount Actually Assessed | \$ 14,991,214.52 | \$ 44,474.50 |
| 4 | Community Service | \$ 629.41 | \$ 500.00 |
| 5 | Satisfied by Time Served | | |
| | Reduced, Suspended, Waived as authorized | | |
| | by statute or by Administrative or local | | |
| 6 | order | \$ 17,031.87 | \$ 150.00 |
| 7 | Total Collectible Amount | \$ 14,973,553.24 | \$ 43,824.50 |
| 8 | Reduced to Judgment/Lien | \$ - | \$ - |

Fees, Service Charges and Costs - All Assessments are Mandatory

| | | <u>Mandatory</u> |
|-----|--|--------------------|
| | Amount to be Assessed (Mandatory | |
| 9 | Minimum by Statute/Ordinance) | \$ 2,710,946.53 |
| 10 | Amount Under-Assessed | \$ 10,835.07 |
| 10- | Percentage of Under Assessments | |
| 10a | compared to Amount to be Assessed | 0.40% |
| 11 | Amount Actually Assessed | \$ 2,698,867.74 |
| 12 | Community Service | |
| 13 | Satisfied by Time Served | |
| | Reduced, Suspended, Waived as authorized | |
| | by statute or by Administrative or local | |
| 14 | order | \$ 2,742.95 |
| 15 | Total Collectible Amount | \$ 2,696,124.79 |
| 16 | Reduced to Judgment/Lien | |
| | | |

Collection Rate

(Combines All Fines, Court Costs, Monetary Penalties AND Fees, Services Charges, Costs for Civil Traffic)

- 17 Fines: Total Collectible Amt. (Includes Judgment/Lien)
- 18 Fees: Total Collectible Amount
- 19 Total Collections
- 20 Collection Rate

| uu į | |
|------|---------------|
| \$ | 15,017,377.74 |
| \$ | 2,696,124.79 |
| \$ | 20,631,973.16 |
| | 116.48% |





| Today's Date | : 11/30/2016 | County: | HILLSBOROUGH |
|--------------|--|----------------------------|---------------|
| | | Circuit No.: | 13 |
| Contact: | ANGELA GARY | CCOC Peer Group: | 6 |
| | CIVIL (Includes Family) t Costs and Other Monetary Penalties - All A | accomenta e a Discretionem | |
| Line | t Costs and Other Monetary I changes - An F | <u>Mandatory</u> | Discretionary |
| | Amount to be Assessed (Mandatory | | |
| 1 | Minimum by Statute/Ordinance) | | |
| 2 | Amount Under-Assessed | | |
| 2a | Percentage of Under Assessments | | |
| | compared to Amount to be Assessed | | |
| 3 | Amount Actually Assessed | | \$ - |
| 4 | Community Service | | |

- Satisfied by Time Served 5 Reduced, Suspended, Waived as authorized by statute or by Administrative or local
- 6 order
- 7 Total Collectible Amount
- 8 Reduced to Judgment/Lien

Fees, Service Charges and Costs - All Assessments are Mandatory

| | Amount to be Assessed (Mandatory |
|-----|--|
| 9 | Minimum by Statute/Ordinance) |
| 10 | Amount Under-Assessed |
| 10- | Percentage of Under Assessments |
| 10a | compared to Amount to be Assessed |
| 11 | Amount Actually Assessed |
| 12 | Community Service |
| 13 | Satisfied by Time Served |
| | Deduced Commended Weised on such asian |

- Reduced, Suspended, Waived as authorized by statute or by Administrative or local
- order 14
- 15 Total Collectible Amount
- 16 Reduced to Judgment/Lien


Collection Rate

(Combines All Fines, Court Costs, Monetary Penalties AND Fees, Services Charges, Costs for Circuit Civil)

- 17 Fines: Total Collectible Amt. (Includes Judgment/Lien)
- 18 Fees: Total Collectible Amount
- 19 **Total Collections**
- Collection Rate 20

| \$ - |
|---------------------|
| \$ 12,750,035.56 |
| \$ 12,560,851.63 |
| 98.52% |









| Today's Date: | 11/30/2016 | County: | HILLSBOROUGH |
|---------------|-------------|------------------|--------------|
| | | Circuit No.: | 13 |
| Contact: | ANGELA GARY | CCOC Peer Group: | 6 |
| | | | |

PROBATE - (Includes Guardianship & Mental Health)

Fines, Court Costs and Other Monetary Penalties - All Assessments are Discretionary

| | | Mandatory | Discretionary |
|----|--|------------------|----------------------|
| | Amount to be Assessed (Mandatory | | |
| 1 | Minimum by Statute/Ordinance) | | |
| 2 | Amount Under-Assessed | | |
| 20 | Percentage of Under Assessments | | |
| 2a | compared to Amount to be Assessed | | |
| 3 | Amount Actually Assessed | | \$ - |
| 4 | Community Service | | |
| 5 | Satisfied by Time Served | | |
| | Reduced, Suspended, Waived as authorized | | |
| | by statute or by Administrative or local | | |
| 6 | order | | \$ - |
| 7 | Total Collectible Amount | | \$ - |
| - | | | |

8 Reduced to Judgment/Lien

Fees, Service Charges and Costs - All Assessments are Mandatory

| | | <u>Manualory</u> |
|-----|--|--------------------|
| | Amount to be Assessed (Mandatory | |
| 9 | Minimum by Statute/Ordinance) | \$ 1,262,415.65 |
| 10 | Amount Under-Assessed | \$ 631.00 |
| 10a | Percentage of Under Assessments | |
| 10a | compared to Amount to be Assessed | 0.05% |
| 11 | Amount Actually Assessed | \$ 1,277,141.35 |
| 12 | Community Service | |
| 13 | Satisfied by Time Served | |
| | Reduced, Suspended, Waived as authorized | |
| | by statute or by Administrative or local | |
| 14 | order | \$ 1,555.00 |
| 15 | Total Collectible Amount | \$ 1,275,586.35 |
| 16 | Reduced to Judgment/Lien | |

Collection Rate

(Combines All Fines, Court Costs, Monetary Penalties AND Fees, Services Charges, Costs for Circuit Probate)

- 17 Fines: Total Collectible Amt. (Includes Judgment/Lien)
- 18 Fees: Total Collectible Amount
- 19 Total Collections
- 20 Collection Rate

| \$ - |
|--------------------|
| \$ 1,275,586.35 |
| \$ 1,252,915.85 |
| 98.22% |

Mandatory



\$

| oday's Date: | 11/30/2016 | County: | HILLSBOROUGH |
|--------------|---|-------------------------|--------------|
| | | Circuit No.: | 13 |
| ontact: | ANGELA GARY | CCOC Peer Group: | 6 |
| OUNTY (| CIVIL (Includes Summary Claims) | | |
| | Costs and Other Monetary Penalties - All Assessments are | Discretionary | |
| Line | · | Mandatory | Discretional |
| | Amount to be Assessed (Mandatory | | |
| 1 | Minimum by Statute/Ordinance) | | |
| 2 | Amount Under-Assessed | | |
| 2 | Percentage of Under Assessments | | |
| 2a | compared to Amount to be Assessed | | |
| 3 | Amount Actually Assessed | | \$ |
| 4 | Community Service | | |
| 5 | Satisfied by Time Served | | |
| | Reduced, Suspended, Waived as authorized | | |
| | by statute or by Administrative or local | | |
| 6 | order | | \$ |
| 7 | Total Collectible Amount | | \$ |
| 8 | Reduced to Judgment/Lien | | \$ |
| , | e Charges and Costs - All Assessments are Mandatory Amount to be Assessed (Mandatory | <u>Mandatory</u> | Discretionar |
| 9 | Minimum by Statute/Ordinance) | \$ 7 916 517 94 | |
| 10 | Amount Under-Assessed | \$ 7,816,517.84 \$ - | |
| 10 | Percentage of Under Assessments | ф <u>-</u> | |
| 10a | - | 0.000/ | |
| 11 | compared to Amount to be Assessed Amount Actually Assessed | 0.00% | |
| 11 | Community Service | \$ 7,043,149.74 | |
| 12 | Satisfied by Time Served | | |
| 15 | Reduced, Suspended, Waived as authorized | | |
| | by statute or by Administrative or local | | |
| 14 | order | \$ - | |
| 15 | Total Collectible Amount | \$ 7,845,149.74 | |
| 15 | Reduced to Judgment/Lien | \$ 7,843,149.74 | |
| 10 | Reduced to Judgment/Lien | | |
| Collection R | | | |
| | Ill Fines, Court Costs, Monetary Penalties AND Fees, Servi | | y Civil) |
| 17 | Fines: Total Collectible Amt. (Includes Judgment/Lien) | \$ - | |
| 19 | Ease Total Collectible Amount | ¢ 7 9 45 1 40 7 4 | |

- 18 Fees: Total Collectible Amount
- 19 Total Collections
- 20 Collection Rate

| \$ 7,845,149.74 |
|--------------------|
| \$ 7,783,819.12 |
| 99.22% |
| |



2016 Annual Assessments & Collections Report Optional Work Sheet

After you enter your data into the Work Sheet:

Please review and compare to your local system data to ensure all data and calculations agree.

In the Work Sheet if any Auto Calculation fields display $\$ - or $\$ #DIV/0!,

please verify ALL Data in Required Fields contain positive numbers or a "0". Do not leave ANY fields blank.

Best Practices suggest review by your Court Operations, IT and Finance and Accounting staff and your Clerk. After Clerk approval, you may use this Work Sheet to copy and plaste your data into the Automated A & C Report System (ACRS) Web-based report form. YOU CAN NOT SUBMIT THIS AS YOUR REPORT! See the A & C Report Best Practices for how to use the ACRS.

Questions? Please call Alex Nicholas at 850-921-0808.

Retain a copy of this Work Sheet for your records.

2016 OPTIONAL WORK SHEET - SEE THE A C REPORT BEST PRACTICE ON HOW TO USE THE ACRS TO REPORT YOUR ANNUAL A C REPORT DATA